

Kokam's SLPB cell has proven its outstanding power, high energy density, longer cycle life and safety. Kokam is a pioneer in supplying small to large format SLPB cells ranging from 11.6 Ah to 240 Ah.



## "Superior Performance, Proven Quality, Greater Reliability, Increased Safety"

Kokam sets about to solve the limitations associated with conventional lithium-ion technologies, including cycle and calender life, safety, recharge time, power delivery and ability to operate in extreme temperatures. The technology's performance features surpass other existing battery capabilities in the market place today.

Pouch type has more surface area compared to Prismatic type (High Capacity Cell), therefore more effective in letting out heat



- Exceptionally High Power Performance
- High Energy
- High Gravimetric and Volumetric Power Density.
- Excellent Power-to-Energy Balance (up to 20C)
- Longer Cycle and Calendar Life
- Low Impedance and Heat Generation
- Light Weight
- No Memory Effect
- High Charge / Discharge Energy Efficiency
- Low Self-Discharge Rates



## Cell Chemistry



#### High Energy NMC (Nickel Manganese Cobalt)

#### Advantages

- High energy density (ESS: ~203Wh/kg, UHE NMC: ~248Wh/kg):
  Up to 5MWh of batteries can be stored in a 40ft container
- More than 96% of high efficiency at 0.5C
- Competitive Price: The NMC cells have a comparative advantage in terms of price, considering it's superior performance, reliability and safety features.



#### **High Power NMC**

#### Advantages

- Improved performance with 8C discharge
- Imporoved performance with 3C charge
- Improved high power cycle life
- Up to 3MWh of batteries can be stored in a 40ft container
- Special coating applied to cathode to improve high power performance



#### Ultra High Power NMC

#### Advantages

- High C-rate up to 20C-rate level
- High C-rate discharge performance for uses in frequency regulation, UPS, etc.
- Improved performance without safety or cycle life trade off



#### Lithium Titanate (LTO)

#### Advantages

- Wide Range of Operation: -30 ~ 60degC.
- High specific power: 5C-rate continuous and 8 C-rate peak charge & discharge operation
- High round trip efficiency (RTE): >95%.
- Long cycle life: 8,000 cycles @ 80% DoD, 4C charge & discharge operating conditions.
- Extremely Safe: A thermal runaway event is significantly less likely to occur in LTO cells.
  LTO cells can also be re-operated after an event of an over-discharge, unlike conventional graphite based Li-lon cells. This feature enables the user to operate the battery cells under extreme environmental and operational conditions.



#### NMC + LFP + LTO (NANO)

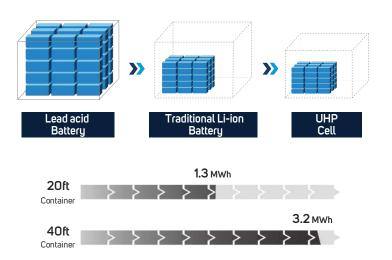
#### Advantages

- Specially designed for defense & aerospace application
- This hybrid type cell has incorporated the advantages of NMC, LFP and LTO cells in one cell. It is suitable for extremely volatile and dynamic operational conditions. The high power, energy and safety features allow the NANO cells to be flexibly applied in various applications.



## Ultra High Power NMC Characteristic

#### [High Energy]



#### [Z-Folding Technology]

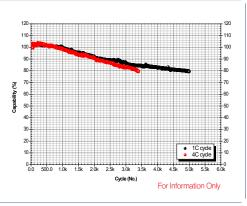
#### Low Internal Resistance, High Efficiency



- Internal Resistance
  Kokam UHP: 0.3~0.35mΩ
  (Competitor NMC: 0.5~0.7mΩ)
  50% lower Internal Resistance compared to other battery manufacturers
- Z-fold stacking and special coating method significantly reduces internal resistance and increases efficiency, power, and cycle life.

### [Increased cycle life]

- 90% DOD,1C/1C over 4,500 cycle
- 90% DOD,4C/4C over 3,000 cycle



#### [Tab fuse]


 In order to prevent the cell from being shorted, the cathode tab is fused



#### [Heat Dissipation]



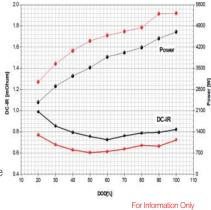
- Pouch type has more surface area compared to Prismatic type (High Capacity Cell), therefore more effective in letting out heat.
- 1.6x of heat dissipation → 19.1cm²/Ah:11.6 cm²/Ah
- 3.5x of dissipation surface → 650mm²/6.5t:216 mm²/22.5t

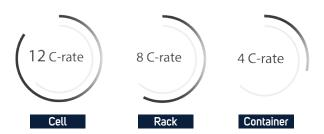


 UHP Cell creates less heat than standard NMC cells, allowing for more vigorous operations

## [High Power]

- 4C-rateContinuousCharge
- 8C-rateContinuousDischarge
- 15C-rate Instant discharge possible











# Chemistry Category Summary

## Ultra High Energy NMC Cell

Model	Capacity	Dim	ension(	mm)	AC-IR	Weight	Discharge Rate C-rate(C)		Energy Density
Mudet	(Ah)	W	L	Т	(mΩ)	(kg)	Continuous	Pulse	(Wh/kg)
SLPB065070180	11.6	84	185	6.6	2.8	0.17	2	4	246
SLPB080085270	26	99	275	7.9	1.6	0.38	2	4	248

## High Energy NMC Cell

Model	Capacity	Dim	ension(	(mm)	AC-IR	Weight (kg)	Discharge Rate		Energy
	(Ah)	W	L	Т	(mΩ)		C-rate Continuous	(C) Pulse	Density (Wh/kg)
SLPB60216216	25	226	227	6.3	1.2	0.55	5	8	167
SLPB72216216	31	226	227	7.5	1.1	0.66	5	8	172
SLPB90216216	40	226	227	9.3	0.9	0.84	5	8	176
SLPB120216216	53	226	227	12.0	0.9	1.09	5	8	179
KDX17020	70	226	227	12.3	0.7	1.15	2	3	223
SLPB120255255	75	268	265	11.8	0.65	1.53	3	5	181
SLPB130255255G1	100	268	265	13.3	0.55	1.81	2	3	204
SLPB120460330	150	462	327	10.5	0.5	3.02	2	3	184
SLPB140460330	200	462	327	13.6	0.5	3.95	2	3	187
SLPB160460330	240	462	327	15.8	0.5	4.51	2	3	197

## Ultra High Power NMC Cell (UHP)\_ For laser weapon, torpedo, etc. with high power and improved cycle life

Madel	Capacity	Dim	ension(	mm)	AC-IR Weight C-rate(C)		Energy Density		
Model	(Ah)	W	L	Т	(mΩ)	(kg)	C-rate Continuous	Pulse	(Wh/kg)
SLPB98188216P	30	199	224	9.4	0.7	0.78	20	30	142
SLPB130255255P	75	268	265	13.7	0.4	1.83	8	15	152

## High Power NMC Cell

Model	Capacity	Dimensio		mm)	AC-IR	Weight	Discharge Rate		Energy
	(Ah)	W	L	Т	(mΩ)	(kg)	C-rate Continuous	(C) Pulse	Density (Wh/kg)
SLPB78205130H	16	217	137	7.8	1.2	0.39	8	12	150
SLPB100216216H	40	226	227	10.3	0.8	0.94	8	12	157
SLPB125255255H	75	268	265	13.0	0.55	1.66	8	12	167
SLPB160460330H	200	462	327	14.8	0.5	4.58	2	3	162

# NANO Cell (NMC+LFP+LTO)\_ For aerospace and special applications with improved safety, and low temperature performance

Model	Capacity	Dim	ension(	mm)	AC-IR	Weight	Discharge Rate C-rate(C)		Energy Density
Modet	(Ah)	W	L	Т	(mΩ)	(kg)	Continuous	Pulse	(Wh/kg)
SLPB120216216HR2	46	226	227	12.5	0.6	1.18	8	12	144



ALL MATERIALS AND SERVICES ON THIS DOCUMENT ARE PROVIDED "AS IS" WITHOUT WARRANTY OF ANY KIND, EITHER EXPRESS OR IMPLIED, INCLUDING, BUT NOT LIMITED TO, THE IMPLIED WARRANTIES OF MERCHANTABILITY OR FITNESS FOR A PARTICULAR PURPOSE, OR THE WARRANTY OF NON-INFRINGEMENT. THIS DOCUMENT COULD INCLUDE TECHNICAL OR OTHER MISTAKES, INACCURACIES OR TYPOGRAPHICAL ERRORS. KOKAM ASSUMES NO RESPONSIBILITY FOR ERRORS OR OMISSIONS IN THE INFORMATION, DOCUMENTS, SOFTWARE, MATERIALS AND/OR SERVICES WHICH ARE REFERENCED BY OR LINKED TO THIS DOCUMENT. KOKAM DOES NOT GRANT ANY EXPRESS OR IMPLIED RIGHT TO ANY PERSON OR BUSINESS ENTITY UNDER ANY PATENTS, COPYRIGHTS, TRADEMARKS, OR TRADE SECRET INFORMATION WITH RESPECT TO THE MATERIALS AND SERVICES. NO PORTION OF THE INFORMATION OR DOCUMENTS MAY BE REPRODUCED IN ANY FORM OR BY ANY MEANS WITHOUT THE PRIOR WRITTEN CONSENT OF KOKAM. IN NO EVENT SHALL KOKAM BE LIABLE TO ANY PERSON OR BUSINESS ENTITY FOR ANY SPECIAL, PUNITIVE, INCIDENTAL, INDIRECT OR CONSEQUENTIAL DAMAGES BASED ON ANY USE OF THIS DOCUMENT.

Contact: battery@kokam.com Find more at: www.kokam.com

